

Bring your design to life<sup>™</sup>

# When you combine the Best qualities of wood and vinyl, It is truly special.



#### We make it easy to fall in love with siding.

Wood siding has always been about looks. Vinyl siding has always been about durability. Foundry brings the best of both together with our specialty siding shake, shingle and stone. The beauty of wood and the strength of vinyl that's easy to install. Easy to own. Easy to love.

Crafted from 72 molds cast from genuine cedar and stone, our siding has the look and feel of the real thing. With many color options and five unique siding profiles, Foundry makes it easy to create one-of-a-kind styles for residential or multi-family homes. No painting or staining. Foundry goes up easy and the factory colors stay rich and brilliant for decades with almost no maintenance.



Variety

Versatility

With many standard and specialty colors and a range of distinctive profiles to choose from, you can match or complement almost any finish.

Whether you're looking for bold accents or full wraparound application, Foundry can bring years of lasting beauty to any home.



No painting. No staining. No rotting or fading. Foundry gives you unprecedented durability with an industry-best Class 1A fire rating.





# With Foundry Specialty Siding You have options. Lots of them.



We have 31 standard colors and match all major siding manufacturers' colors, so we make it easy to find the right color that will bring your design to life.

Whether you want to create an accent with a pop of complementary color or if you want an exact match, we have a color for you and because it's Foundry Specialty Siding, the color you choose will stay that way for years to come.





# SPLIT SHAKE

The deep texture of our Split Shakes creates a dramatic contrast of light and shadow that can give any home distinctive curb appeal. Random grooves and grain give the look of traditional hand-split cedar. Split shakes are available in 7" exposure.

Sahara 048





# STAGGERED SHAKE

The imperfect butt-ends and keyways of our Staggered Shakes can add the perfect rustic charm to any home. Full of depth and character, the Staggered Shakes are available in traditional 7" exposure or 10" exposure to further accentuate the long, dramatic vertical grain.

C Red Cedar 834



7" Perfection Shingle - Red Cedar 834

# PERFECTION SHINGLE

Strike the balance between rustic and refined with Perfection Shingle. The deep texture of Shakes is combined with the clean lines of Shingles to create a unique and eye-catching accent. Perfection Shingle is available in 7" exposure, highlighting the crisp vertical grains.

Shadow 008



## The Weathered Collection®





The rich colors of The Weathered Collection Shake and Shingles can add warmth to any home.

These nature-inspired Shakes and Shingles give homes an upscale yet rustic look.





Actual Colors may vary from printed representation.

WARM

The Weathered Collection features rich, warm low-gloss hues to create a unique look that's both rustic and refined. Our Weathered Shakes and Shingles pair perfectly with other sidings to enhance a design and give a house a one-of-a-kind appearance.

#### The Uptown Collection™






The Uptown Collection's contemporary colors can complement almost any finish.

A collection of the newest and hottest colors in a number of different profiles.

#### < Contemporary

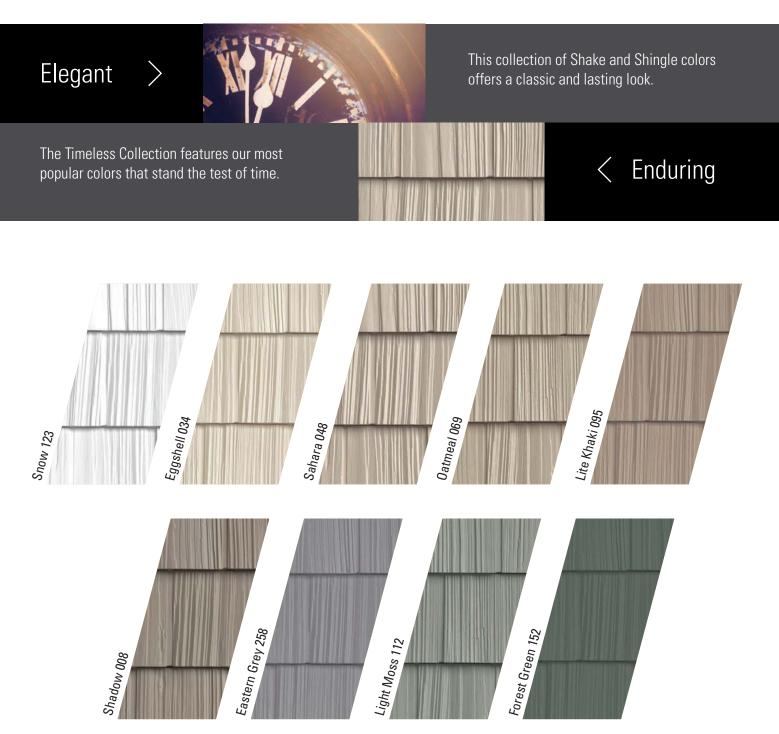


Actual Colors may vary from printed representation.

#### STYLISH

Tastes change, so The Uptown Collection changes with them. We update this collection with new bold and contemporary colors to reflect the latest and most popular looks. Mix them with complementary colors or wrap the entire house with our most current Shake and Shingle colors.





Actual Colors may vary from printed representation.

LEGENDARY


Some colors never go out of style. The Timeless Collection is our line of top-selling colors that have been installed in homes across the country. These classic low-gloss colors are easy to pair with other sidings to add that distinctive finishing touch.

#### The Shoreline Collection<sup>™</sup>



This lively collection is perfect for any cottage, lake house or beach getaway. The Shoreline Collection is inspired by the bright, vibrant colors of life on the water.

Vivid



Actual Colors may vary from printed representation.

BRILLIANT

The Shoreline Collection features Shakes and Shingles in bright pastels that's made for life on the water. Pair it with other finishes to add a lively pop of color or wrap the whole house in these eye-catching hues. And because it's Foundry, this brilliant color will last for years to come.



## Foundry Rounds

Using round siding is classic technique for adding visual contrast and a distinctive style to homes. Foundry Rounds provide the look of cedar without the painting or upkeep. Accent a gable or extend this look around the entire house with a host of colors that can complement practically any siding. These classic shapes are available in 6" exposures.







Eggshell 034



Light Moss 112

Snow 123



Oceanside 202



Actual Colors may vary from printed representation.



## Foundry Stone Collection

We're making it easier than ever to bring the unparalleled durability and bold, elegant appearance of stone to your home. The Foundry Stone Collection is cast from molds of real masonry and we add ceramic microspheres to create a subtle grittiness to stay true to the look and feel of real stone. It goes up easy and, unlike real stone or stone veneer, you can even install the moisture-resistant Foundry Stone all the way to ground level. This affordable alternative to stone comes in 5' lengths with a 10" reveal.



Cottonwood 850



Desert Canyon 851



Red Rocks 852



Mesa 853

#### Color

Color	Recommended J.Channel.Color	Stone	Split Shake 7" Exposure	Perfection Shingle	Staggered Shake 7"& 10" Exposure	Rounds 6" Exposure
The Weathered Collection®						
Vanilla Bean 804	179		•	•	•	
Golden Straw 806	165		•	•	•	
Rustic Cedar 809	179		•	•	٠	
Vintage Taupe 820	180		•	•	•	
Sandalwood 821	246		•	•	•	
Harvest Wheat 822	008		•	•	•	
Moon Rock 826	258		•	•	•	
Colonial Grey 827	258		•	•	•	
Rustic Brown 828	235		•	•	•	
Red Cedar 834	210		•	•	•	
The Uptown Collection™						
Oceanside 202	202		•	•	•	•
Oak Leaf 658	658		•	•	•	<b></b>
Deep Granite 692	692		•	•	•	<b></b>
Smoke Grey 528	528		•	•	•	<b></b>
Сосоа 248	248		•	•	•	<b></b>
Musket Brown 594	594		•	•	•	
Russet 278	278		•	•	•	•
The Timeless Collection™						
Snow 123	123		•	•	•	•
Eggshell 034	034		•	•	•	•
Sahara 048	048		•	•	•	<b></b>
Oatmeal 069	069		•	•	•	<b>A</b>
Lite Khaki 095	095		•	•	•	<b>A</b>
Shadow 008	008		•	•	•	•
Eastern Grey 258	258		•	•	•	
Light Moss 112	112		•	•	•	•
Forest Green 152	152		•	•	•	
The Shoreline Collection™						
Coconut 622	622		•	•	•	<b></b>
Warm Yellow 524	524		•	•	•	
Рарауа 640	640		•	•	•	<b></b>
Key Lime 638	638		•	•	•	<b></b>
Blueberry 253	253		•	•	•	<b></b>
Stone	Requires 1" J-Chan					
Cottonwood 850	034	٠				
Desert Canyon 851	800	•				
Red Rocks 852	800	•				
Mesa 853	800	•				

▲ Available as a Special Order item. All product orders must follow special order guidelines. Please contact Foundry Customer Service for more information.

#### Profiles

Perfection Shingle** 7" Exposure	<b>Split</b> Shakes** 7" Exposure	Staggered Shake** 10" Exposure	Staggered Shake** 7" Exposure	Round Shape* 6" Exposure	Transitional Starter* 6" Exposure	Limestone Panels 10" Exposure
Item# 1401***	ltem# 1101***	ltem# 1201***	ltem# 1301***	Item# 2001***	ltem# 2201***	ltem# 1702***
Length: 60 ¾"	Length: 60 ¾"	Length: 62 ½"	Length: 60 ¾"	Length: 60"	Length: 60"	Length: 62"
34 panels / carton	34 panels / carton	23 Panels / carton	17 panels / carton	20 Panels / carton	10 panels / carton	12 panels / carton
One square / carton	One square / carton	One square / carton	<sup>1</sup> / <sub>2</sub> square / carton	<sup>1</sup> / <sub>2</sub> square / carton	<sup>1</sup> ⁄ <sub>4</sub> square / carton	1⁄2 sq. / carton
55 lbs. / carton	55 lbs. / carton	60 lbs. / carton	32 lbs. / carton	30 lbs. / carton	(50 lineal ft. / carton)	24 lbs. / carton
Recommended J-Channel: 3/4"	Recommended J-Channel: 1"	Recommended J-Channel: 1"	Recommended J-Channel: 1"	Recommended J-Channel: 3/4"	15 lbs. / carton	Recommended J-Channel: 1"

### Trim and Accessories

	ltem #	Length	Width / Exposure	Lineal Ft.	Pcs./Carton	Lbs./Cartor (Approx.)
Stone Face Transition Sill Available in Shadow (008), Shale (242) only.	7702***	37 ½"	N/A	62.5 Lineal Ft.	20 Pieces	7
Stone Starter Strip	7710***	90"	N/A	105 Lineal Ft.	14 Pieces	11
3/4" J-Channel*	7007***	90"	N/A	150 Lineal Ft.	20 Pieces	32
1" J-Channel *	7008***	90"	N/A	150 Lineal Ft.	20 Pieces	32
1-1/2" J-Channel*	7009***	90"	N/A	150 Lineal Ft.	20 Pieces	12
Undersill / Utility Trim*	7402***	90"	N/A	150 Lineal Ft.	20 Pieces	13
Shapes Starter Strip Colors do not affect installation, product color will vary.	7300000	60"	N/A	100 Lineal Ft.	20 Pieces	11
Vinyl Starter Strip Colors do not affect installation, product color will vary.	7510000	90"	N/A	150 Lineal Ft.	20 Pieces	18
<b>7" Perfection Shingle Corner Kit</b> ** Kit includes 4 Corners & 8 pieces of 3/4" J-Channel (56 in. long).	7641***	56"	N/A	18.7 Lineal Ft.	12 Pieces	10
<b>7" Split Shake / 7" Staggered Shake</b> <b>Corner Kit</b> ** Kit includes 4 Corners & 8 pieces of 1" J-Channel (60 in. long).	7341***	56"	N/A	18.7 Lineal Ft.	12 Pieces	10
<b>10" Staggered Shake Corner Kit **</b> Kit includes 4 Corners & 8 pieces of 1" J-Channel (60 in. long).	7241***	60"	N/A	20 Lineal Ft.	12 Pieces	10
<b>10" Limestone Corner Piece Kit</b> Kit includes 4 Corners & 8 pieces of 1" J-Channel (60 in. long).	7741***	60"	N/A	20 Lineal Ft.	12 Pieces	11
<b>Fullback Foam Panel</b> Only available in the 7" profile.	7800000	28 ½"	47 ¾"	100 Square Ft.	11 Pieces	32

**Notes:** Transitional Starter is a panel that is used to transition from siding to shapes. Fullback Foam Shims are .5" thick. When using the shims a 1½" J-Channel is recommended.

\*Available in Uptown, Timeless and Shoreline Colors. \*\*Available in Weathered, Uptown, Timeless and Shoreline Colors. \*\*\* Indicates color number.



#### CERTIFICATE OF CONFORMANCE FOR FOUNDRY SIDING PHYSICAL DATA

PHYSICAL DATA Length: -1/4" total length tolerance. Width: -1/16" total width tolerance Thickness (nominal): All panels exceed requirements per ASTM D3679 Camber Tolerance: ≤1/8 Heat Shrinkage Tolerance: ≤3.0% Impact Resistance: 60 in lb +

Surface Distortion: None at 120° F Windload ASTM D5206: Foundry Shake, Shingle, Perfection Shingle, Staggered Shakes and Foundry Stone exceed 170 mph. Transitional, Rounds, and panels exceed 150 mph.

#### FIRE RESISTANCE RATING

ASTM E84: Class 1(A) Flame Spread Index: ≤25. Smoke Developed Index: ≤450 Fuel Contribution: 0 ASTM D 1929: Self Ignition 878° F ASTM D 635: Material is self-extinguishing with no measurable extent of burn when tested in accordance with this specification.

NFPA 268 Radiant Heat Test/Ignition Resistance of Exterior Walls. Conclusion that Foundry vinyl sidings were tested and met the conditions for allowable use as specified in Section 1406 of the International Standard Building Code.

#### Limited Lifetime Warranty: Residential.

50 Year Warranty: Commercial/Institutional. Please see Foundry Warranty for additional details.











Notes: Foundry Stone Collection pending certification and code compliances: Texas Department of Insurance.

Weathering: Meets the weathering standard in ASTM D3679

All products from Foundry (excluding accessories) have the

Vinyl Siding Institute Certification (compliant to ASTM D3679)

Texas Department of Insurance product evaluation 2006 IBC-IRC

following certifications and code compliances:

ICC-ES evaluation report number ESR-1728

using ASTM D 1435 procedure.





Item #605000 F6716 2/18